## Playdough Playmats

22 Playmats holude ler Fun Throughout the Year

Snowman

Heart

House

Tree

Butterfly

Basket

Flower

Girl

Boy

**Face** 

Ice Cream

Cupcake

Cake

Fish

Pumpkin

Monster

Turkey


Cornucopia

**Christmas Tree** 

Gingerbread Man

**Gingerbread House** 

Stocking




Copyright www.whatagoodday.com 2023


## How to use playdough playmats

- These playmats can be used in many different ways. These are just a few!
- -Important: Cover the playmats with clear contact paper, laminate, or put into a page protector to use again and again.
- -Decorate using pieces playdough. Be creative!
- -Color with crayons or markers and cut out.
- -Use stickers, torn construction paper, small squares cut from construction paper to create a mosaic design, etc.
- .-Paint with watercolors or other waterbased paint.
- -Decorate with art materials like, sequins, glitter, small swatches cut from cloth, or small pieces cut from magazines.
- -Cut out the center of the playmat and use the outside as a frame.
- -Laminate and use as a writing board with wipe off markers to practice handwriting skills.

Copyright www.whatagoodday.com 2023



Copyright www.whatagoodday.com 2023



Copyright www.whatagoodday.com 2023